

+ Project

become friends with chatgpt

✓ □ Projects

learn to love

draw a frog

help me

project

project

project

Give a bear a haircut

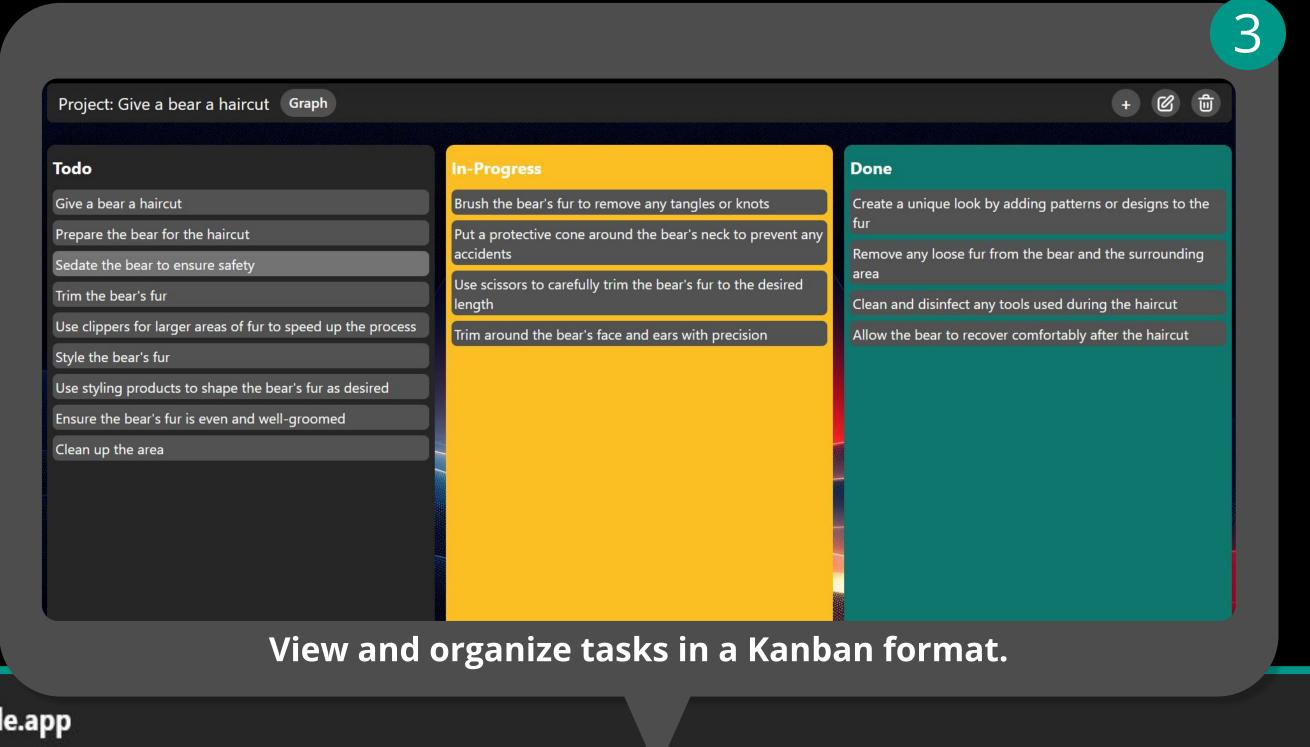
Current Capabilities

- 1. Using Oauth standard, login into quayside using your social account.
- 2. Input a brief project description so quayside can generate tasks for your project using ChatGPT.
- 3. View your tasks on a Kanban board, sorted by status into three different kanban cards. Drag tasks onto different cards to quickly update a task's status.
- 4. Easily add new tasks to your project tree and edit existing tasks
- 5. Edit the entire project and share it with other quayside users.

Next Steps

- Automatic task estimation
- Integration with Github and Google
- Text/email notifications and reminders





Summary

74% of projects do not meet project objectives [1]. quayside.app is a web application designed to fix this problem by automating project management using ChatGPT, a Large Language Model. The application is built on Django with MongoDB, backed by Google Cloud Platform. Follow steps 1-5 for a typical usage example.

[1] Project Management Institute (PMI) | 2024 Pulse of the Industry Report



comfortably aft



Summary

74% of projects do not meet project objectives [1]. quayside.app is a web application designed to fix this problem by automating project management using ChatGPT, a Large Language Model. The application is built on Django with MongoDB, backed by Google Cloud Platform. Follow steps 1-5 for a typical usage example.

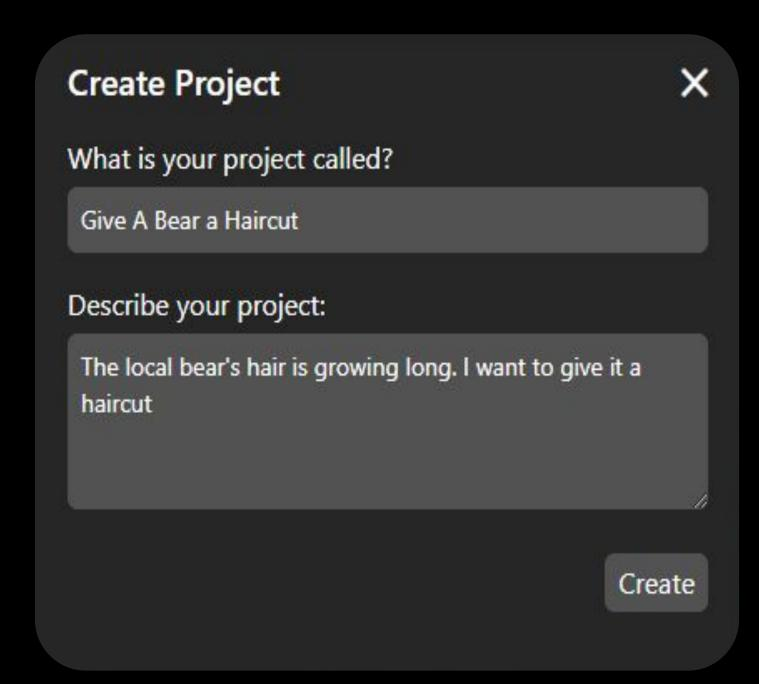
[1] <u>Project Management Institute (PMI) | 2024 Pulse of the Industry Report</u>

Next Steps

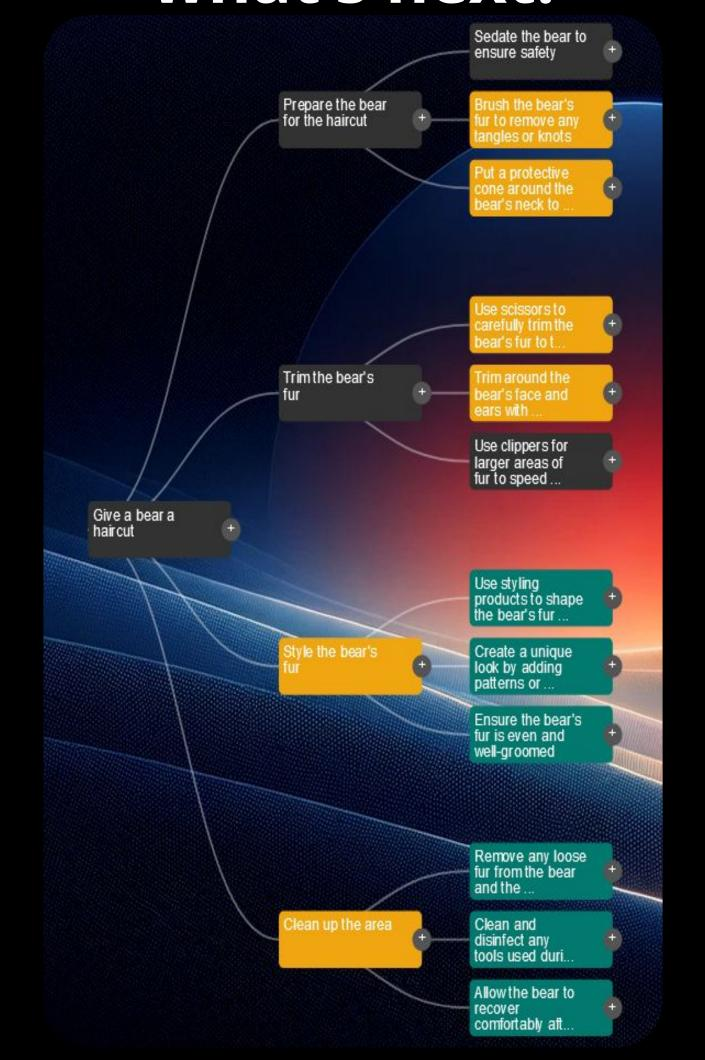
- Automatic task estimation
- Integration with Github and Google
- Text/email notifications and reminders



Describe your project to quayside.

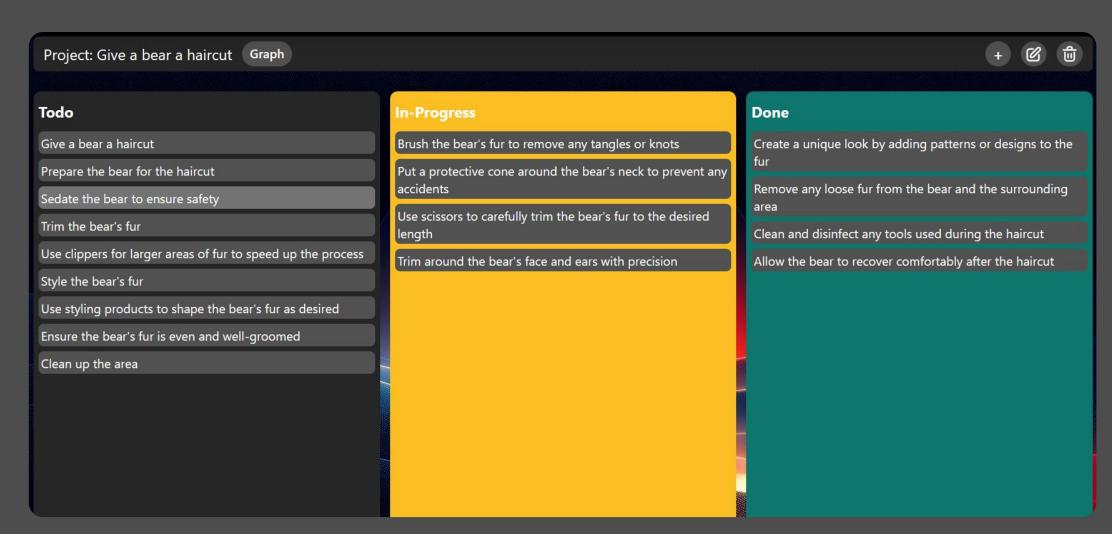


quayside tells you what's next.

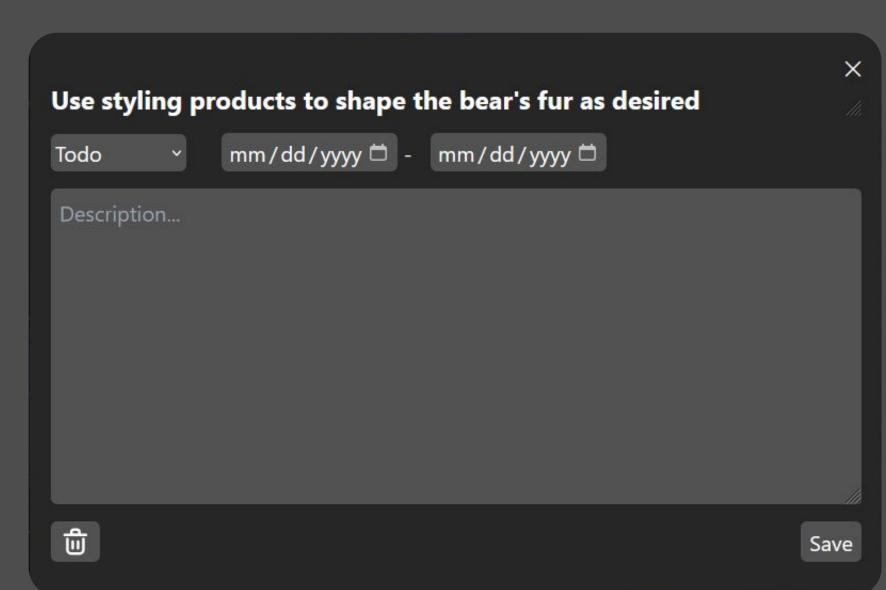


Features

- Login with Github or Google
- Organize tasks using a kanban board.



Edit and add new tasks



Share projects